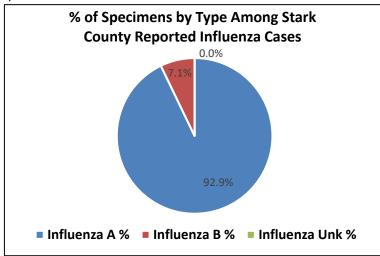
Stark County's Influenza Weekly Report

Week 48 (11/28/2021 — 12/04/2021)



- Stark County had zero influenza-associated hospitalizations.
- Nationally, zero influenza-associated pediatric deaths were reported.
- During week 48, the following specimens were collected nationally from public health laboratories:

, ,				
Type/Subtype		Week 48	% Week 48	
Influenza A		562	99.1%	
	(H1N1)pdm09	0	0.0%	
	H3N2	409	100.0%	
	H3N2v	0	0.0%	
	The remainder were not subtyped			
Influenza B		5	0.9%%	
	Yamagata	0	0.0%	
	Victoria	3	100.0%	
	The remainder were not subtyped			



Public Health

So Far this Year:

- There have been three influenza-associated hospitalizations in Stark County during this influenza season.
 - Age range and median age is not available due to low case count
- The national cumulative rate of influenza-associated hospitalizations per 100,000 has not been determined.
- Nationally, zero influenza-associated pediatric deaths have been reported so far this year.
- Up to week 48, the following specimens were collected
- nationally from public health laboratories:

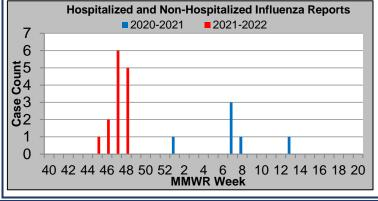
Type/Subtype		YTD	% YTD	
Influenza A		2314	97.5%	
	(H1N1)pdm09	4	0.2%	
	H3N2	1952	99.7%	
	H3N2v	1	0.1%	
	The remainder were not subtyped			
Influenza B		59	2.5%	
	Yamagata	1	3.3%	
	Victoria	29	96.7%	
	The remainder were not subtyped			

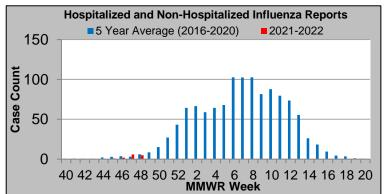
Distribution of Influenza-Associated Hospitalizations by
Age Group with
Age-Adjusted Rate in Stark County

CHART COMING SOON

Graph 1A and 1B: Hospitalized and Non-Hospitalized Influenza Cases Reported to the Local Health Department.

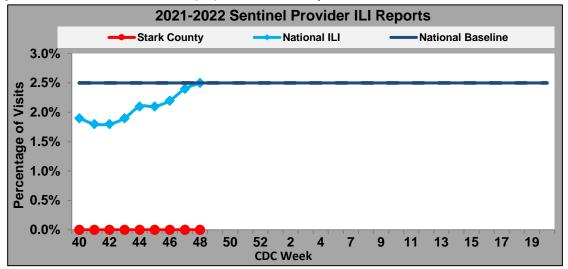
There were five cases of hospitalized and non-hospitalized influenza reported for Week 48 in Stark County. Last year, there were zero cases reported during this week. Stark County has reported 14 cases so far this year compared to the zero cases reported by this time last year.





Graph 2: Sentinel Provider Reported Influenza Like Illness (ILI) in Stark County.

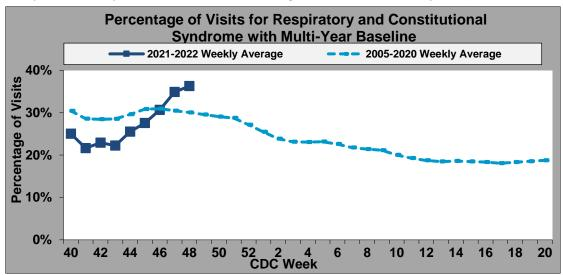
◆ During week 48, Stark
County Sentinel Providers
reported that 0% of their
office visits were due to ILI.
The national reports show
that 2.5% of outpatient
visits are due to ILI, which
meets the 2.5% baseline.



Graph 3: Emergency Department Visits for Respiratory and Constitutional Syndromes.

(Source: Health Monitoring Systems, EpiCenter, Hospital and Stat Care Patient Registration Surveillance System)

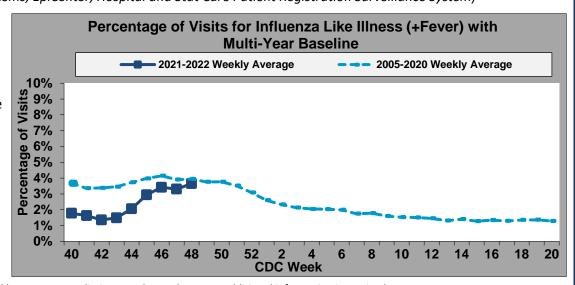
◆ ED and Stat Care visits for respiratory and constitutional syndrome were reported at 36.27% of ED visits, which exceeded the multi-year baseline average during week 48.



Graph 4: Emergency Department (ED) Visits for Influenza Like Illness (+Fever).

(Source: Health Monitoring Systems, EpiCenter, Hospital and Stat Care Patient Registration Surveillance System)

 ED and Stat Care visits for ILI + Fever were reported at 3.65% of ED visits, and remained below the multi-year baseline average during week 48.

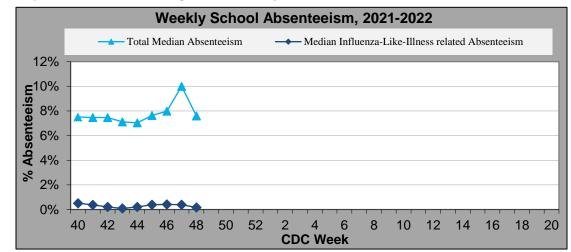


- All data presented in this weekly report are preliminary and may change as additional information is received.
- Multiyear averages included in this weekly report do not include the 2009/2010 H1N1 season.
- If you have any questions please contact Chelsea Sadinski 330.493.9914 or sadinskic@starkhealth.org or Amanda Archer at 330.489.3327 or aarcher@cantonhealth.org

Graph 5: Stark County School Absenteeism.

(Source: Voluntary reporting by multiple school districts throughout the county)

During week 48, Stark
 County schools reported
 a total median
 absenteeism of 7.59%.
 Absenteeism due to
 influenza-like-illness was
 reported at 0.18% of all
 absences. 38 schools
 reported.



<u>Map:</u> ILI Activity Level Indicator Determined by Data Reported to ILINet.

(Data collected in ILINet may disproportionally represent certain populations within a jurisdiction or CBSA, and therefore, may not accurately depict the full picture of influenza activity for the entire jurisdiction or CBSA.

Differences in the data presented here by CDC and independently by some health departments likely represent differing levels of data completeness with data presented by the health department likely being the more complete.)

A Weekly Influenza Surveillance Report Prepared by the Influenza Division Influenza-Like Illness (ILI) Activity Level Indicator Determined by Data Reported to ILINet

This system monitors visits for ILI (fever and cough or sore throat), not laboratory confirmed influenza and may capture patient visits due to other respiratory pathogens that cause similar symptoms.

2021-2022 Influenza Season Week 48 ending December 4, 2021



For 2021-2022, the influenza report will include the visual representation of ILI activity as a replacement for the visual of geographic spread of influenza as assessed by State and Territorial Epidemiologists. This is due to the CDC suspending the system used for this reporting. Data collected in ILINet are used to produce a measure of ILI activity by state/jurisdiction and Core Based Statistical Areas (CBSA).

Geographic Spread of Influenza as Assessed by State and Territorial Epidemiologists

Due to the impact of COVID-19 on ILI surveillance, and the fact that the state and territorial epidemiologists report relies heavily on ILI activity, reporting for this system will be suspended for the 2021-2022 influenza season. Data from previous seasons is available on FluView Interactive.





cantonhealth.org



Health Department
Massillon City
Health Department
massillonohio.com/health



Stark County Health Department starkhealth.org

- All data presented in this weekly report are preliminary and may change as additional information is received.
- Multiyear averages included in this weekly report do not include the 2009/2010 H1N1 season.
- If you have any questions please contact Chelsea Sadinski 330.493.9914 or sadinskic@starkhealth.org or Amanda Archer at 330.489.3327 or aarcher@cantonhealth.ora